ANNEX-I

Contents

		Page
I.	Introduction and Methodology	2
II.	Cooperation with International Human Right Mechanisms	2
III.	Institutional and Normative Reforms	3
	Institutional Measures	3
	Normative Measures	5
IV.	Promotion and Protection of Human Rights	6
	Rights of Specific Persons or Groups	6
	Civil and Political Rights	11
	Economic, Social & Cultural Rights	15
	Human Rights and Climate Change	20
V.	Future Pledges	20
VI.	Challenges & Concluding Remarks	20

List of Acronyms

ACC-BD Anti-Corruption Commission of Bangladesh

AD Appellate Division

art article

ATU Anti-Terrorism Unit

BANBEIS Bangladesh Bureau of Educational Information and Statistics

BBS Bangladesh Bureau of Statistics

BCCT Bangladesh Climate Change Trust Fund

BD Bangladesh

BDRIS Birth and Death Registration Information System

BDT Bangladeshi Taka

BIDS Bangladesh Institute of Development Studies

BGB Border Guard of Bangladesh

BMET Bureau of Manpower, Employment and Training

BRIS Birth Registration Information System

CEDAW Convention on the Elimination of all Forms of Discrimination

Against Women, 1979

CHT Chittagong Hill Tracts

CID Criminal Investigation Department

CJM Chief Judicial Magistrates

CP Cerebral Palsy

CRC Convention on the Rights of the Child, 1989

CSBA Community Based Skilled Birth Attendants

CSOs Civil Societies

CTC Counter Trafficking Committee

CTTC Counter Terrorism and Transnational Crime

DIFE Directorate of Inspection for Factories and Establishments

DLR Dhaka Law Reports

DNC Department of Narcotics Control

DoL Department of Labour

DSA Digital Security Act

DWA Department of Women Affairs

DPHE Department of Public Health Education

EC Election Commission

EFA Education for All

EGPP Employment Generation Program for the Poorest

EOC Emergency Obstetric Care

ETP Effluent Treatment Plants

FDMNs Forcibly Displaced Myanmar Nationals

FY Financial Year

GD General Diary

GFS Gravity Field System

GDP Gross Domestic Product

HAPP HIV/AIDS Prevention Project

HCD High Court Division

HIES Household Income and Expenditure Survey

HRC Human Rights Council

ICS Improved Cook Stoves

ICT International Crimes Tribunal

ICCPR International Covenant on Civil and Political Rights

ICESCR International Covenant on Economic, Social and Cultural Rights

ICRMW International Convention on the Protection of the Rights of All

Migrant Workers and Members of Their Families

ICRPD Convention on the Rights of Persons with Disabilities, 2007

IDSCs Integrated Disabilities Services Centres

ILO International Labour Organization

IT Information Technology

JWG Joint Working Group

LC Law Commission

LEAs Law Enforcement Agencies

LFPR Labour Force Participation Rate

MACR Minimum Age of Criminal Responsibility

MCWCs Maternal and Child Welfare Centers

MDG Millennium Development Goal

Mfs Mobile Financial Services

MMR Maternal Mortality Rate

MoDMR Ministry of Disaster Management and Relief

MoE Ministry of Education

MoEWOE Ministry of Expatriates' Welfare and Overseas Employment

MoHA Ministry of Home Affairs

MoHFW Ministry of Health and Family Welfare

MoLE Ministry of Labour and Employment

MoLJPA Ministry of Law, Justice and Parliamentary Affairs

MoPA Ministry of Public Administration

MoPME Ministry of Primary and Mass Education

MoSW Ministry of Social Welfare

MoU Memorandum of Understanding

MSPVAW Multi-Sectoral Programme on Violence Against Women

NDC Nationally Determined Contribution

NGOs Non-Government Organizations

NAPLSB National Action Plan on the Labour Sector of Bangladesh

NHA National Housing Authority

NHRCB National Human Rights Commission of Bangladesh

NLASO National Legal Aid Services Organization

No/Nos Number/Numbers

NPA National Plan of Action

NPA National Plan of Action for Human Trafficking

NPDM National Plan for Disaster Management

NSDS National Sustainable Development Strategy

OCC One-Stop Crisis Centre/Cell

OHCHR Office of the United Nations High Commissioner for Human

Rights

OSH Occupational Safety & Health

PSHTA Prevention and Suppression of Human Trafficking Act

RAB Rapid Action Battalion

RCC Remediation Coordination Cell

RMG Ready Made Garments

s. section

SDGs Sustainable Development Goals

SDSN UN Sustainable Development Solution Network

SC Supreme Court of Bangladesh

SC-CFB Strengthening Capacity for Child Focused Budgeting in

Bangladesh

SCOB Supreme Court Online Bulletin

SHSs Solar Home Systems

SOPs Standard Operating Procedures

SRDL Sheikh Russel Digital Labs

government The Government of Bangladesh

UNICEF United Nations International Children's Emergency Fund

UNDP United Nations Development Programme

Upazila Sub-District

UPR Universal Periodic Review

USD US Dollar

WEF World Economic Forum

WFP World Food Programme

WGEID Working Group on Enforced or Involuntary Disappearanc

WHO World Health Organization

WWA Workers' Welfare Association

ANNEX-II

Stakeholders that Participated in UPR Consultations

- 1. National Human Rights Commission, Bangladesh
- 2. Ain O Shalish Kendra (ASK)
- 3. Institute of Governance, Brac University
- 4. Prip Trust
- 5. Bangladesh Nari Pragati Sangha (BNPS)
- 6. Sammilita Samajik Andolon
- 7. Naripokkho
- 8. Bangladesh Society for Enforcement of Human Rights (BSEHR)
- 9. Steps Towards Development (STEPS)
- 10. UBINIG
- 11. Institute for Environment and Development (IED)
- 12. Bangladesh Mahila Parishad
- 13. Wave Foundation
- 14. Dushtha Shasthya Kendra (DSK)
- 15. Acid Survivors Foundation (ASF)
- 16. Bangladesh Dalit and Bonchito Jonogosthi Adhikar Andolon
- 17. Nagorik Uddoyog
- 18. Bangladesh Hindu Buddhist Christian Unity Council
- 19. Friends Association for Integrated Revolution (FAIR)
- 20. Amrai Pari (WE CAN)
- 21. Manusher Jonno Foundation (MJF)
- 22. Bangladesh Karmojibi Nari (KN)
- 23. Association for Land Reform and Development (ALRD)
- 24. Disabled Rehabilitation and Research Association (DRRA)

ANNEX- III

Details of complaints to the NHRCB

Year	Outstanding complaints from the previous year	New complaints received	Total Complaints (In the year)	Complaints disposed of in the year	Outstanding complaints at the end of the year
2018	801	733	1534	1080	454
2019	454	779	1233	669	564
2020	564	481	1045	347	698
2021	698	573	1271	972	299
2022	299	663	962	598	364
Total	_	3229	_	3666	

Source- NHRCB Annual Report 2022

ANNEX- IV

Elections held since 2018

Title	Number of elections
President Election	2
By-elections for vacant seats of the 10th parliament	5
11th parliamentary election	300
By-elections for vacant seats of the 11th parliament	31
City Corporation general elections	14
By-election for vacant positions of city corporation	20
Zila Parishad elections	61
By-election for vacant positions of District Councils	48
Upazila Parishad elections	461
By-election for vacant positions of Upazila Parishad	64
Pourashava election	319
By-election for vacant positions of Pourashava	89
Union Parishad election	4442
By-election for vacant positions of Union Parishad	986
Total	6842

ANNEX- V
A) Anti-Corruption Complaints & Enforcement Details

Year		Comp	olaints ro	eceived &		Enforcement			
	Helpline	e '106'	Com plain	E-mail and	Print and	Total Compl	Enforce ment	Letter Sent to Take	Termi nation
	Total Calls	Comp laints regist ered	ts Cell	Social Media	Electron ic Media	aints	Operati ons	Administrati ve Measures	
2019	147524	4760	16	54	596	5426	1001	11	_
2020	74506	1437	31	9	_	1477	487	60	
2021	39267	1012	182	27	232	1453	245	73	312
2022	39488	1762	148	77	563	2550	456	142	390
2023	6786	331	21	21	131	504	199	17	47
Tota l	307571	9302	398	188	1522	11410	2388	303	749

B) Division-wise Statistics of Honesty Stores (up to March 2023)

Sl. No	Name of Divisions	ACC Funded	Private Funded	Total
1	Dhaka	707	348	1,055
2	Chattogram	716	767	1,483
3	Rajshahi	770	85	855
4	Khulna	355	893	1,248
5	Barishal	360	25	385
6	Sylhet	212	162	374
7	Mymensingh	155	10	165
8	Rangpur	504	177	681
	Total	3,779	2,467	6,246

ANNEX- VI

A) Statistics of Candidates Recommended as a Cadre to a Government Post by

Gender

* Result not published yet

BCS Exam	Men		Wome	en	Total	
	number	%	number	%	number	%
37th BCS	990	75.4	323	24.6	1313	100
38th BCS	1611	73.09	593	26.91	2204	100
39th BCS	3600	53	3192	47	6792	100
40th BCS	1452	73.97	511	26.03	1963	100
41st BCS*	_		_	_	_	
42nd BCS	2039	50.98	1961	49.02	4000	100

Source: Bangladesh Public Service Commission Annual Report, 2022

B) Womens' Participation in UN Peacekeeping

Service	Participated			Currently Deployed		
	SO/UNMO	Contingent	Total	SO/UNMO	Contingent	Total
Army	73	724	797	27	361	388
Navy	28	06	34	08	04	12
Air Force	12	119	131	04	11	15
Total	113	849	962	39	376	415

Source: https://afd.gov.bd/un-peacekeeping/female-participation

C) Statistics of women serving in public services, 2021

Grade	Ministries & Division	Department & Directorates	Autonomous institutions	Total
9th & higher	829	24541	13769	39139
10th	512	39722	8455	48689
11th-17th	609	271631	15160	287400
18th-20th	523	19974	4963	25460
Total	2473	355868	42347	400688

Source: Statistics of civil officers and staffs 2021, MoPA

ANNEX- VII

Emergency Services Provided through '999'

Year	Number of Calls	Number of emergency services provided	Service against relevant calls
2018-2020	2,57,70,883	4,29,048	100%
2021	66,86,284	2,42,047	100%
2022	85,51,838	3,28,505	100%
Total	41009005	999600	100%

Source- Annual Reports of PSD,MoHA 2018-19 to 2021-22

ANNEX- VIII

A) Details of Anti-narcotics Campaigns

Year	Discussion s & meetings	Lectures & creating mentors in educational institutions	Discussion meetings in prisons	TVC & TV scrolls campaign	Print media	Aired talk shows
2018	8898	5447	-	1482	-	-
2019	4475	15735	272	846	81	20
2020	2483	1670	74	161	28	20
2021	6169	3849	236	220	18	24
2022	5580	4408	101	467	185	25
Total	27605	31109	683	3176	312	89

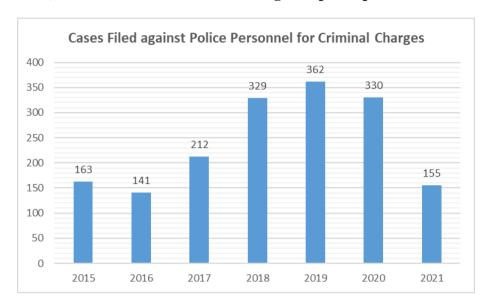
Source: Yearly report of SSD, MoHA

B) Details of seizure of drugs by All Agencies in Bangladesh

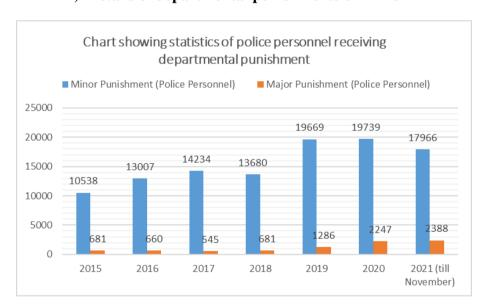
Name of Drug	2018	2019	2020	2021	2022
Opium (kg)	7.2	1	71.6	68.476	46.763
Heroin (kg)	451.51	342.80	210.438	441.221	338.279
Codeing (bottles)	715529	999373	1007977	574301	706061
Cannabis (kg)	60295	33509	50078.549	86696.281	115367.863
Injecting drugs (Ampoule)	128708	43255	124608	113070	215511
ATS (Yaba tablet pcs)	53048548	31002829	36381017	53073665	45868569
Total Cases	119878	130682	85718	93190	100321
Total accused	161323	171753	113543	122152	124775

ANNEX-IX

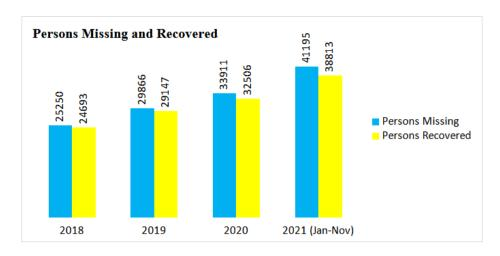
A) Details of criminal cases filed against police personnel



B) Details of departmental punishments of LEAs



C) Details of Reports and recovery of missing persons



D) Details of Allegations of abduction/disappearance by LEAs that turned out as voluntary disappearance for private reasons

Purported victim	case id (if any)	Outcome
Mubashwir Hasan (University Teacher)	GD no. 471 dated 07/11/2017 of Khilgaon Police Station	Returned home 2 weeks later
Utpal Das (Journalist)	GD no. 1625 dated 10/10/2017 of Motijheel Police Station	Returned home 9 days later
Shamim Ahmed (banker)	GD no. 1735 dated 23/08/2017 of Paltan Model Police Station	Returned home 5 days later
Hummam Kader Chowdhury		Went missing in 2016 and the family accused RAB. However, he returned himself after 7 months
Farhad Mazher (journalist)	Case no 4 dated 03/07/2017, 465/385 Penal Code, Adabor Police Station	Some people pointed towards RAB. But when he was found through investigation, it was revealed he was hiding due to some personal problems. The case was closed with Final Report no. 43 dated 31/10/2017.
Salauddin Ahmed (Leader of political party BNP)		His political party accused RAB for his disappearance. He was found 2 months later

		when he was arrested in India for illegal entry. Eventually he was returned to Bangladesh
Maroof Zaman (retired diplomat)	A GD dated 05/12/2017 in Dhanmondi Police Station	Some speculated on RAB liability for his disappearance. However, he reappeared by himself after 15 months

ANNEX- X

Details of labour inspections outcome

Year	Number of maternity welfare benefits ensured	Daycares set up	Criminal cases filed through labour inspections	
2018	8726	217	1429	
2019	10812	512	1370	
2020	10961	367	1667	
2021	14959	450	1421	
2022	12664	515	1426	
Total	58122	2061	7313	

Source: Yearly reports of MoLE

ANNEX- XI

Details of Water & Sanitation improvements in towns and villages

Year	Water sources (Nos)	Pipelines constructed/re placed (km)	Sanitary latrines (Nos)	Public/commu nity latrines (Nos)
2018	40091	607	62947	2025
2019	87719	_	35030	1770
2020	122557	834	3207	1194
2021	166816	543	8694	280
2022	197013	995	9770	287
Total	614196	2979	119648	5556

Source: Yearly reports of LGD

ANNEX-XII

A) Details of Free/subsidized food items distribution through Food Friendly programme, Food for Work, TCB, OMS etc.

(metric tonnes)

Yea				OMS, Food for work, Food friendly programme etc.						
r	Cook ing oil	Sugar	lentils	Onio n	chick pea	date s	Pot ato	Rice	Flour	Total
2018	1581	2215	1772	_	1955	100	_	1633565	399315	2040503
2019	2197	29601	1666	_	2590	100	_	2073026	446011	2555191
2020	39435	27564	5927	45383	2591	100	_	2203429	566556	2890985
2021	77289	55355	24951	68471	14830	1011	215	1769222	520182	2531526
2022	69901	62963	68325	17031	20332	779	_	2408238	668900	3316469
Tota l	17769 8	10264 1	13088 5	42298	2090	215	215	1008748 0	260096 4	1333467 4

Sources: Yearly Reports of Ministry of Food, Directorate of Food & TCB 2018-2022

B) Details of Rice & Wheat/Flour Distribution each year by programmes

Programs	20	18	20	19	20	20	20)21	20)22
	Ric e	Flo ur	Ric e	Flo ur	Ric e	Flou r	Rice	Flour	Rice	Flour
Special emergency (EP)	198 928	129 380	201 779	132 214	205 257	1323 76	2167 23	13343 3	2271 23	13936 8
Other emergency (OP)	161 26	346 8	178 81	397 7	190 82	3193	1647 6	2790	1772 7	3161
LEI	607 9	966 9	406 0	990 2	454 3	9829	0	19688	0	20239
OMS	158 088	194 791	903 1	268 027	700 35	2692 99	1275 86	30142 6	4665 56	42268 9
Food friendly programme	298 492	0	743 737	0	887 945	0	7420 00	0	7500 38	0

Food for work (land)	177 660	215 35	201 022	189 31	962 9	0	0	0	3088	0
Food for work (relief)					985 36	1198 53	0	0	1414 22	40045
Food for work (PMO/ Ashrayan)								27928	0	25933
Vulnerable Group Development (VGD)	359 930	0	364 708	0	373 759	0	3743 72	0	3725 55	0
GR	881 82	167	552 66	0	236 899	0	4739 7	0	6962 2	0
VGF (relief)	280 207	0	416 324	0	247 844	2030	1005 08	4918	2003 45	0
VGF (fish)							9620 9	0	9945 9	0
Chittagong Hill Tracts (TR)	498 71	299 53	591 17	169 60	499 00	2997 6	4795 0	30000	6010 7	15671
Total	163 356 5	399 315	207 302 6	446 011	220 342 9	5665 56	1769 222	52018 2	2408 238	66890 0

Sources: Yearly Reports of Directorate of Food 2018-2022

ANNEX- XIII

Number of the Books and Educational Materials Distributed 2018-2022

Year	Number of Books and Educational Materials Distributed	Braille textbooks	Textbooks in Ethnic minority mother tongue
2018	354290162	8405	149276
2019	352197882	5857	276784
2020	353994197	9504	230103
2021	343662412	9196	213288
2022	343662412	8054	219364
Total	1747807065	41016	1088815

Source: Yearly reports of MoE & NCTB 2018-2022

ANNEX-XIV

A. Number of the Legal Aid Services Recepients 2018-2022

Office name	Legal advice given	Legal aid given in cases	Adr services given	Total persons benefitted	Total money realized through ADR (bdt)
District legal aid office	105998	144629	79176	329803	899763703
Supreme Court Legal Aid office	13744	867	_	14611	_
Labour Law Aid Cell	10950	2573	2441	15964	49751347
Helpline 16430	130080	_		130080	_
Total	260772	148069	81617	490458	94,95,15,050

B. Legal aid given in cases each year

Year	District legal aid office	Supreme Court Legal Aid office	Labour Law Aid Cell
2018	34873	347	604
2019	32970	199	412
2020	25513	133	316
2021	24580	70	683
2022	26693	118	558
Total	144629	867	2573

C. Legal advice given each year

Year	District legal aid office	Supreme Court Legal Aid office	Labour Law Aid Cell	Helpline 16430
2018	11695	2844	1603	15923
2019	16090	5077	3429	33979
2020	24735	1805	1510	24271
2021	25436	2141	1967	29584
2022	28042	1877	2441	26323
Total	105998	13744	10950	130080

D. Adr(mediation) services given each year

Year	District le	District legal aid office		ne Court Aid office	Labour I	Labour Law Aid Cell		
	Number of services	Compensati on realized (bdt)	Numbe r of service s	Compen sation realized (bdt)	Number of services	Compensat ion realized (bdt)		
2018	5228	49329142	-		472	8204940		
2019	8115	82502270	-		535	8906205		
2020	13963	169175511	-	_	339	5847199		
2021	15775	288460232	-	<u></u>	555	17221093		
2022	36095	310296548	_		540	9571910		
Total	79176	899763703	-	_	2441	49751347		

Sources: Yearly reports of NLASO 2018-2022

ANNEX- XV

A) Cases Disposed of by the SC

Year	HCD	AD	Total
2017	35496	8591	44087
2018	49035	6695	55730
2019	135275	6303	141578
2020	34192	15350	49542
2021	23654	6859	30513
Total	277652	43798	321450

B) Judges appointed/ elevated to the Supreme Court

	HCD	AD
2018-19	_	3
2019-20	27	_
2020-21	_	2
2021-22	9	4
Total	36	9

C) New positions established in subordinate judiciary and other judicial bodies

	2019	2020	2021	2022	Total
Judges (district & session courts and tribunals)	66	14	172	129	381
Magistrates	_	2	54		56
Court Staffs	95		_	434	529
Bangladesh judicial service	_	1	_	2	3
Bangladesh legal aid	_	8	_		8
Judicial Administration Training Institute		3		_	3

D) Trainings given to judicial officials

Trainings	Attendees
119th-130th survey and settlement course	264
40-46th fundamental training course	292
142th refresher course	40
ToT course	24
Mediation & ADR course	75
Training on money laundering, cyber crime and terrorism financing	40
Training on anti-terrorism and money laundering law	23
74th- 77th military & orientation training course	65
Restorative justice	28
Benchbook training	25
Traning courses arranged with Jica	180
Training by Judicial Administration Training Institute & International Centre of the ILO	139
Training on Children Act 2013	69
Other national trainings & workshops	778
UN Mission in Somalia	4
Training by National Judicial Academy of India	108
Western Sydney University	73
Tokio, Japan	15
Strengthening Rule of law program, NCSC, USA	6
International organization of judicial training	4
Other international trainings and workshops	9
Total	2261

Source: Annual report of the Supreme Court 2017 to 2021

ANNEX- XVI

A) Services given to women & children through helpline '109'

Year	Calls received
2018	731313
2019	1084412
2020	1321167
2021	1052058
2022	606886
Total	4795836

B) Services given to Victims of Violence Against Women and Children

Year	Women and Children Served by One Stop Crisis Centers	Women & children served by Trauma Counselling Centers	Counselling to Rohingya women & children	
2019	13111	72	19076	
2020	18185	2001	36592	
2021	18746	3592	47643	
2022	25279	3303	39526	
Total	75321	8968	142837	

Source: Annual report of the MoWCA 2017-18 to 2021-22

ANNEX-XVII

A) Number of Beneficiaries of programs for marginalized population

Year	Bedes	Tea Plantation workers	Hijras	Dalits, Harijans and others	Total
2018	_	15000	7650	35932*	58582
2019	_	40000	7547	61500*	109047
2020	9564	49900	5745	69320	134529
2021	9564	50000	5745	69573	134882
2022	9564	50000	5745	69573	134882
Total	28692	204900	32432	305898	571922

^{*} Bedes included with no separate figure reported

Source: Annual report of DSS, MSW 2017-18 to 2021-22

B) List of Hijra Persons elected as representatives

- 1. Nazrul Islam Ritu, Chairman, Trilochanpur Union Parishad-6, Kaliganj Upazila, Jhenaidah
- 2. Pinki Khatun, Vice Chairman, Kotchandpur Upazila, Jhenaidah
- 3. Shahida Begum, Member, Maguraghona Union Parishad-6, Dumuria upazila, Khulna

Source: https://www.thedailystar.net/news/bangladesh/elections/news/first-transgender-person-becomes-chairman-bangladesh-2905066

ANNEX-XVIII

A) List of Institutions Protecting the Culture of Ethnic Minorities

- 1. Khudra Nri-Ghosthir Sangakritik Institute, Birisiri, Netrokona.
- 2. Khudra Nri-Ghosthir Shangiskritik Institute, Rangamati .
- 3. Khudra Nri-Ghosthir Shangiskritik Institute, Bandarban .
- 4. Cox's Bazar Shangiskritik Kendra, Cox's Bazar.
- 5. KhudraNri-Ghosthir Shangiskritik Institute, Khagrachhari
- 6. Rajshahi Bivaghiya khudra Nri-ghosthir Cultural Academy, Rajshahi.
- 7. Manipuri Lalitkala Academy, Moulvibazar.
- 8. Khudra Nri-Ghosthir Shangiskritik Institute, Haluaghat, Mymensingh.
- 9. Khudra Nri-Ghosthir Shangiskritik Institute, Dinajpur.
- 10. Khudra Nri-Ghosthir Shangiskritik Institute, Naogaon.

B) Number of recipients of farming assistance in CHT

Crop	mixed fruit gardens	spice gardens	coffee	cashew	Total
Beneficiary	5000	2600	800	1200	9600

ANNEX-XIX

A) List of Institutions Declared as Critical Information Infrastructure

- 1. President's office
- 2. Prime Minister's Office
- 3. National Board of Revenue
- 4. Bangladesh Data Center Company Ltd
- 5. Bridges Division
- 6. Department of Immigration and Passports
- 7. National Data Center of Bangladesh Computer Council
- 8. Bangladesh Telecommunication Regulatory Commission
- 9. National Identity Registration Wing of Election Commission Secretariat
- 10. Central Procurement Technical Unit
- 11. Rooppur Nuclear Power Plant Establishment Project
- 12. Biman Bangladesh Airlines
- 13. Immigration Police
- 14. Bangladesh Telecommunication Company Ltd
- 15. Bangladesh Water Development Board
- 16. Power Grid Company of Bangladesh
- 17. Titas Gas Transmission and Distribution Company Ltd
- 18. Bangabandhu Satellite Company Ltd
- 19. Civil Aviation Authority Bangladesh
- 20. Birth and Death Registration unit of the Office of the Registrar General
- 21. Bangladesh Bank
- 22. Sonali Bank
- 23. Agrani Bank
- 24. Janata Bank
- 25. Rupali Bank
- 26. Central Depository Bangladesh Ltd
- 27. Bangladesh Securities and Exchange Commission
- 28. Dhaka Stock Exchange
- 29. Chittagong Stock Exchange

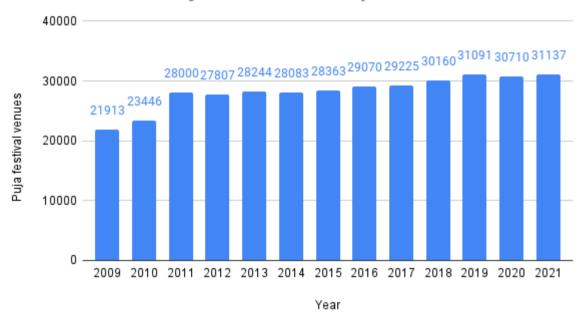
B) Categories of IT training under She Power Project

- 1. IT Service Provider
- 2. Women Freelancer
- 3. Women Call Centre Agent
- 4. Women E-commerce Professional.

ANNEX- XX

Puja venues by year

Puja festival venues by Year



ANNEX- XXI
Statistics of disabled persons

	Male	Female	Hijra	Total
Autism	48703	30680	53	79436
Physical Disabilities	983861	553077	1324	1538262
Disabilities related to long term mental health	67251	45176	92	112519
Visual disability	239001	175273	125	414399
Speech disability	106086	78429	104	184619
Intellectual disability	120338	88398	241	208977
Hearing disability	63467	53673	64	117204
Hearing-visual disability	7196	5905	5	13106
cerebral palsy	69990	44857	30	114877
Multidimensional disability	135841	98322	127	234290
Down syndrome	3408	2712	9	6129
Others	10585	7414	627	18626
Total	1855727	1183916	2801	3042444

Source: https://www.dis.gov.bd